
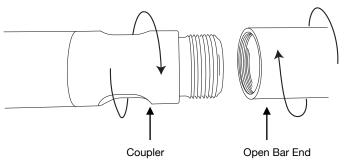
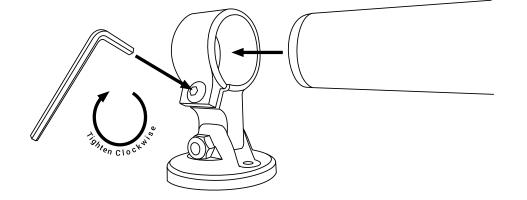
Monkey Bars Extension Kit

Assembly

- 1. Loosen both clamps on each your cross bars using the 5/32 hex key and remove the crossbars from the bar clamps.
- 2. Unscrew the crossbars by twisting counter-clockwise.
- 3. Remove the plastic protective covers from the bar extension couplers and screw the bar extension couplers into the open end of each cross bar.
- 4. Screw the crossbar couplers into the open ends of the extensions. Twist firmly clockwise to fully seat the couplers.
- 5. Insert the crossbars back into the bar clamps, portion the clamps where appropriate for your vehicle, and tighten the bar clamps with the hex key.









Designed and manufactured by: SeaSucker, LLC Bradenton, Florida www.SeaSucker.com

